For Lease 202-240 SE Yamhill St. Portland OR



Property Summary

Address: 202-240 SE Yamhill St.

Portland, OR 97214

Office Size: +1,500 SF

Truck Loading: 1 Grade Level 3 Dock High

Ceiling Height: 12'-16' clear

Electric Power: 800 amp, 240V, 3ph Lighting: New LED throughout

Zoning: IG1 (Broad range of uses)

Fee Based Off Street Parking available on SE 2nd

Asking Rent \$0.85/SF/Mo. + NNN

Building Size
20,000 SF
Can be divided into 10,000 SF

Contact Will Wright 503-335-3300



WRIGHT COMMERCIAL


202-240 SE Yamhill St., Portland, OR



Grade Level truck door on SE 3rd Ave




3 Dock High truck doors on SE 2^{nd} Ave.



10,000 sf with access from SE 3rd Ave.



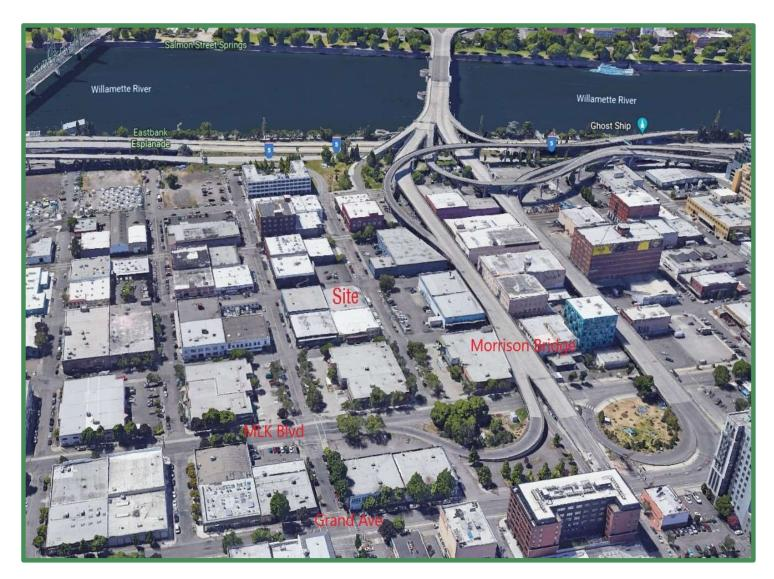
Fee Based Off Street Parking available on SE 2nd





Contact
Will Wright
503-335-3300
503-504-8686 c
will@wrightcommercial.com

202-240 SE Yamhill St, Portland, OR





Contact
Will Wright
503-335-3300

Although we obtained the information above from sources we believe to be reliable, we make no guarantee about its accuracy. It is submitted subject to the possibility of errors, omissions, change of price, rental or other conditions, prior sale, lease or financing, or withdrawal without notice. You and your legal advisors should conduct your own investigation of the property before transaction.